

English/Language Arts Grade: 7

Preparation of Kentucky's students for the demands of the 21st Century requires districts and schools to prepare every student for successful transition to post-secondary education, work and the community. The Kentucky Academic Standards help ensure that all students throughout Kentucky are provided with common content and have opportunities to learn at high levels. This document provides administrators, teachers, parents and other stakeholders with access to the standards, the progression of skills taught, and supporting information. These learning goals outline what a student should know and be able to do at the end of the current grade.

This document is best used in conjunction with the Boyd County Public School District's Writing Plan.

Curriculum Framework Key:

I=New Standard Introduced O= Ongoing M=Mastery



SPEAKING AND LISTENING

The following standards offer a focus for instruction to help ensure that students gain adequate mastery of a range of skills and applications.

	Literacy Design Collabora	tive Reso	ources that	address n	nultiple sta	andards in this cluster			
Achieve the Core Resources that address multiple standards in this cluster									
Speaking	and Listening Standards	1 st 9	2 nd 9	3 rd 9	4 th 9	Resources			
		weeks	weeks	weeks	weeks				
Comprehe	ension and Collaboration	-		-					
SL.7.1	Engage effectively in a range of collaborative discussions (one-on-one, in groups, and teacher-led) with diverse partners on grade 7 topics, texts, and issues, building on others' ideas and expressing their own clearly.	Ι	Ο	0	М				
SL.7.1.A	Come to discussions prepared, having read or researched material under study; explicitly draw on that preparation by referring to evidence on the topic, text, or issue to probe and reflect on ideas under discussion.	Ι	0	0	М				
SL.7.1.B	Follow rules for collegial								



	discussions, track progress toward					
	specific goals and deadlines, and					
	define individual roles as needed.					
SL7.1.C	Pose questions that elicit elaboration and respond to others' questions and	-	Ι	0	М	
	comments with relevant					
	observations and ideas that bring the					
	discussion back on topic as needed.					
SL.7.1.D	Acknowledge new information	-	Ι	0	М	
	expressed by others and, when					
	warranted, modify their own views.					
SL.7.2	Analyze the main ideas and	-	Ι	0	M	
	supporting details presented in					
	diverse media and formats (e.g.,					
	visually, quantitatively, orally) and					
	explain how the ideas clarify a topic,					
GI 5.0	text, or issue under study.		x	-		
SL.7.3	Delineate a speaker's argument and specific claims, evaluating the	-	Ι	0	M	
	soundness of the reasoning and the					
	relevance and sufficiency of the					
	evidence.					
Presentati	ion of Knowledge and Ideas					
SL.7.4	Present claims and findings,	_	_	I	М	
51.7.4	emphasizing salient points in a	-	-	1	111	
	focused, coherent manner with					
	pertinent descriptions, facts, details,					
	and examples; use appropriate eye					
	contact, adequate volume, and clear					
	pronunciation.					
	r	1				



SL.7.5	Include multimedia components and visual displays in presentations to clarify claims and findings and emphasize salient points.	-	-	Ι	М	
SL.7.6	Adapt speech to a variety of contexts and tasks, demonstrating command of formal English when indicated or appropriate. (See grade 7 Language standards 1 and 3 <u>here</u> for specific expectations.)	-	-	Ι	М	

READING - INFORMATIONAL

	Literacy Design Collaborat	tive Resor	urces that	address m	nultiple sta	andards in this cluster			
	Achieve the Core Resources that address multiple standards in this cluster								
	Reading Standards for Informational Text 1 st 9 2 nd 9 3 rd 9 4 th 9 Resources								
Reading	Standards for Informational Text					Resources			
Reading	Standards for Informational Text	1 st 9 weeks	2 nd 9 weeks	3 rd 9 weeks	4 th 9 weeks	Resources			
	Standards for Informational Text					Resources			
						Resources			
Key Idea	s and Details		weeks	weeks	weeks	Resources			
Key Idea	s and Details Cite several pieces of textual		weeks	weeks	weeks	Resources			
Key Idea	s and Details Cite several pieces of textual evidence to support analysis of what		weeks	weeks	weeks	Resources			



R.I.7.3	in a text and analyze theirdevelopment over the course of thetext; provide an objective summaryof the text.Analyze the interactions between	I	0	0	M	
	individuals, events, and ideas in a text (e.g., how ideas influence individuals or events, or how individuals influence ideas or events).					
	d Structure		1	-	1	
RI.7.4	Determine the meaning of words and phrases as they are used in a text, including figurative, connotative, and technical meanings; analyze the impact of a specific word choice on meaning and tone.	Ι	0	0	M	
RI.7.5	Analyze the structure an author uses to organize a text, including how the major sections contribute to the whole and to the development of the ideas.	Ι	0	0	М	
RI.7.6	Determine an author's point of view or purpose in a text and analyze how the author distinguishes his or her position from that of others.	Ι	0	0	М	
Ŭ	ion of Knowledge and Ideas				1	
RI.7.7	Compare and contrast a text to an audio, video, or multimedia version	Ι	0	0	M	



	of the text, analyzing each medium's portrayal of the subject (e.g., how the delivery of a speech affects the impact of the words).					
RI.7.8	Trace and evaluate the argument and specific claims in a text, assessing whether the reasoning is sound and the evidence is relevant and sufficient to support the claims.	Ι	0	0	М	
RI.7.9	Analyze how two or more authors writing about the same topic shape their presentations of key information by emphasizing different evidence or advancing different interpretations of facts.	Ι	0	0	М	
Range of	f Reading and Level of Text Complexi	ty:				
RI.7.10	By the end of the year, read and comprehend literary nonfiction in the grades 6-8 text complexity band proficiently, with scaffolding as needed at the high end of the range.	Ι	0	0	M	

READING: LITERATURE

Literacy Design Collaborative Resources that address multiple standards in this cluster
Achieve the Core Resources that address multiple standards in this cluster



Reading	Literature Standards	1 st 9	2 nd 9	3 rd 9	4 th 9	Resources
		weeks	weeks	weeks	weeks	
Key Idea	s and Details					
RL.7.1	Cite several pieces of textual evidence to support analysis of what the text says explicitly as well as inferences drawn from the text.	Ι	Ο	0	М	
RL.7.2	Determine a theme or central idea of a text and analyze its development over the course of the text; provide an objective summary of the text.	Ι	Ο	0	М	
RL.7.3	Analyze how particular elements of a story or drama interact (e.g., how setting shapes the characters or plot).	-	Ι	0	М	
	l Structure	I	I	I		
RL.7.4	Determine the meaning of words and phrases as they are used in a text, including figurative and connotative meanings; analyze the impact of rhymes and other repetitions of sounds (e.g., alliteration) on a specific verse or stanza of a poem or section of a story or drama.	-	Ι	Ο	М	
RL.7.5	Analyze how a drama's or poem's form or structure (e.g., soliloquy, sonnet) contributes to its meaning	-	Ι	0	М	
RL.7.6	Analyze how an author develops and contrasts the points of view of	-	-	Ι	М	




	different characters or narrators in a					
	text.					
Integratio	on of Knowledge and Ideas					
RL.7.7	Compare and contrast a written	-	-	Ι	М	
	story, drama, or poem to its audio,					
	filmed, staged, or multimedia					
	version, analyzing the effects of					
	techniques unique to each medium					
	(e.g., lighting, sound, color, or					
	camera focus and angles in a film).					
RL.7.8	(RL.7.8 not applicable to literature)					
RL.7.9	Compare and contrast a fictional	-	-	Ι	М	
	portrayal of a time, place, or					
	character and a historical account of					
	the same period as a means of					
	understanding how authors of					
	fiction use or alter history.					
Range of	Reading and Level of Text Complexity	y:				
RL.7.10	By the end of the year, read and	Ι	0	0	М	
	comprehend literature, including					
	stories, dramas, and poems, in the					
	grades 6-8 text complexity band					
	proficiently, with scaffolding as					
	needed at the high end of the range.					



WRITING


	Literacy Design Collaborative Resources that address multiple standards in this cluster									
	Achieve the Core Resources that address multiple standards in this cluster									
Writing	Standards	1 st 9	2 nd 9	3 rd 9	4 th 9	Resources				
witting	Standards	weeks	weeks	weeks	weeks	Resources				
Product	tion and Distribution of Writing									
W.7.4	Produce clear and coherent writing	Ι	0	0	М					
	in which the development,									
	organization, and style are									
	appropriate to task, purpose, and									
	audience. (Grade-specific expectations for writing types are									
	defined in standards 1-3 above.)									
W.7.5	With some guidance and support	Ι	0	0	М					
	from peers and adults, develop and	_								
	strengthen writing as needed by									
	planning, revising, editing,									
	rewriting, or trying a new approach,									



	focusing on how well purpose and audience have been addressed. (Editing for conventions should demonstrate command of Language standards 1-3 up to and including grade 7 <u>here</u> .)					
W.7.6	Use technology, including the Internet, to produce and publish writing and link to and cite sources as well as to interact and collaborate with others, including linking to and citing sources.	Ι	0	0	М	
Research	n to Build and Present Knowledge					
W.7.7	Conduct short research projects to answer a question, drawing on several sources and generating additional related, focused questions for further research and investigation.	I	0	0	М	
W.7.8	Gather relevant information from multiple print and digital sources, using search terms effectively; assess the credibility and accuracy of each source; and quote or paraphrase the data and conclusions of others while avoiding plagiarism and following a standard format for citation.	Ι	0	0	Μ	
W.7.9	Draw evidence from literary or informational texts to support	Ι	0	0	М	



	analysis, reflection, and research.					
W.7.9.A	Apply <i>grade 7 Reading standards</i> to literature (e.g., "Compare and contrast a fictional portrayal of a time, place, or character and a historical account of the same period as a means of understanding how authors of fiction use or alter history").	-	-	Ι	М	
W.7.9.B	Apply grade 7 Reading standards to literary nonfiction (e.g. "Trace and evaluate the argument and specific claims in a text, assessing whether the reasoning is sound and the evidence is relevant and sufficient to support the claims").	Ι	0	0	М	
Range of		-				
W.7.10	Write routinely over extended time frames (time for research, reflection, and revision) and shorter time frames (a single sitting or a day or two) for a range of discipline-specific tasks, purposes, and audiences.	I	0	0	Μ	




LANGUAGE

Language	e Standards	1 st 9 weeks	2 nd 9 weeks	3 rd 9 weeks	4 th 9 weeks	Resources
Conventi	ons of Standard English	WCCKS	WCCKS	WCCKS	WCCKS	
L.7.1	Demonstrate command of the conventions of standard English grammar and usage when writing or speaking.	Ι	0	0	M	
L.7.1.A	Explain the function of phrases and clauses in general and their function in specific sentences.	Ι	0	0	М	
L.7.1.B	Choose among simple, compound, complex, and compound-complex sentences to signal differing relationships among ideas.	Ι	0	0	М	
L7.1.C	Place phrases and clauses within a sentence, recognizing and correcting misplaced and dangling modifiers.*	Ι	0	0	М	
L.7.2	Demonstrate command of the conventions of standard English capitalization, punctuation, and spelling when writing.	Ι	0	0	М	
L.7.2.A	Use a comma to separate coordinate adjectives (e.g., <i>It was a fascinating</i> ,	Ι	0	0	М	



	<i>enjoyable movie</i> but not <i>He wore an</i>					
	old[,] green shirt).					
L.7.2.B	Spell correctly.	Ι	0	0	М	
Knowled	ge of Language					
L.7.3	Use knowledge of language and its conventions when writing, speaking, reading, or listening.	Ι	0	Ο	М	
L.7.3.A	Choose language that expresses ideas precisely and concisely, recognizing and eliminating wordiness and redundancy.*	Ι	0	0	М	
Vocabula	ry Acquisition and Use					
L.7.4	Determine or clarify the meaning of unknown and multiple-meaning words and phrases based on <i>grade</i> 7 <i>reading and content</i> , choosing flexibly from a range of strategies.	-	-	Ι	M	
L.7.4.A	Use context (e.g., the overall meaning of a sentence or paragraph; a word's position or function in a sentence) as a clue to the meaning of a word or phrase.	-	-	Ι	M	
L.7.4.B	Use common, grade-appropriate Greek or Latin affixes and roots as clues to the meaning of a word (e.g., <i>belligerent, bellicose, rebel</i>).	-	-	Ι	М	
L.7.4.C	Consult general and specialized reference materials (e.g., dictionaries, glossaries, thesauruses), both print and digital,	Ι	0	0	М	



	to find the pronunciation of a word or determine or clarify its precise meaning or its part of speech.					
L7.4.D	Verify the preliminary determination of the meaning of a word or phrase (e.g., by checking the inferred meaning in context or in a dictionary).	I	0	0	M	
L.7.5	Demonstrate understanding of figurative language, word relationships, and nuances in word meanings.	-	-	Ι	М	
L.7.5.A	Interpret figures of speech (e.g., literary, biblical, and mythological allusions) in context.	-	-	Ι	М	
L.7.5.B	Use the relationship between particular words (e.g., synonym/antonym, analogy) to better understand each of the words.	-	-	Ι	М	
L.7.5.C	Distinguish among the connotations (associations) of words with similar denotations (definitions) (e.g., <i>refined</i> , <i>respectful</i> , <i>polite</i> , <i>diplomatic</i> , <i>condescending</i>).	-	-	I	М	
L.7.6	Acquire and use accurately grade-appropriate general academic and domain-specific words and phrases; gather vocabulary knowledge when considering a word or phrase important to	Ι	0	0	М	

comprehension or expression.			

WRITING: INFORMATIVE/EXPLANATORY


Writing Standard 2: Informative/Explanatory (W.7.2)

Write informative/explanatory texts to examine a topic and convey ideas, concepts, and information through the selection, organization, and analysis of relevant content.

Literacy Design Collaborative Resources that address multiple standards in this cluster

Achieve the Core Resources that address multiple standards in this cluster
--

Writing I	nformative/explanatory Standards	1 st 9	2 nd 9	3 rd 9	4 th 9	Resources
		weeks	weeks	weeks	weeks	
W.7.2	Write informative/explanatory texts to examine a topic and convey ideas, concepts, and information through the selection, organization, and analysis of relevant content.	Ι	0	0	М	
W.7.2.A	Introduce a topic clearly, previewing what is to follow; organize ideas, concepts, and information, using strategies such as definition, classification, comparison/contrast,	Ι	0	0	М	



	and cause/effect; include formatting (e.g., headings), graphics (e.g., charts, tables), and multimedia when useful to aiding comprehension.					
W.7.2.B	Develop the topic with relevant facts, definitions, concrete details, quotations, or other information and examples.	Ι	Ο	0	М	
W.7.2.C	Use appropriate transitions to create cohesion and clarify the relationships among ideas and concepts.	Ι	Ο	0	М	
W.7.2.D	Use precise language and domain-specific vocabulary to inform about or explain the topic.	Ι	0	0	М	
W7.2.E	Establish and maintain a formal style.	Ι	0	0	М	
W.7.2.F	Provide a concluding statement or section that follows from and supports the information or explanation presented.	Ι	0	0	М	



WRITING: OPINION

Writing Standard 1: Opinion (W.7.1)

Write opinion pieces to support claims with clear reasons and relevant evidence.

	Literacy Design Collaborati	ive Resou	rces that	address m	ultiple sta	andards in this cluster			
Achieve the Core Resources that address multiple standards in this cluster									
Opinion	Writing Standards	1 st 9 weeks	2 nd 9 weeks	3 rd 9 weeks	4 th 9 weeks	Resources			
W.7.1	Write arguments to support claims with clear reasons and relevant evidence.	-	Ι	0	М				
W.7.1A	Introduce claim(s), acknowledge alternate or opposing claims, and organize the reasons and evidence logically.	-	Ι	0	М				
W.7.1B	Support claim(s) with logical reasoning and relevant evidence, using accurate, credible sources and demonstrating an understanding of the topic or text.	-	Ι	0	М				
W.7.1C	Use words, phrases, and clauses to create cohesion and clarify the relationships among claim(s),	-	Ι	0	М				



	reasons, and evidence.					
W.7.1D	Establish and maintain a formal style.	-	Ι	0	М	
W.7.1E	Provide a concluding statement or section that follows from and supports the argument presented.	-	Ι	0	М	

WRITING: NARRATIVE

Writing Standard 3: Informative/Explanatory (W.7.3)

Write narratives to develop real or imagined experiences or events using effective technique, relevant descriptive details, and well-structured event sequences.

Literacy Design Collaborative Resources that address multiple standards in this cluster										
Achieve the Core Resources that address multiple standards in this cluster										
	Tomovo the core resources that address multiple standards in this cluster									
				-						
Writing N	Varrative Standards	1 st 9	2 nd 9	3 rd 9	4 th 9	Resources				
		weeks	weeks	weeks	weeks					
				Weens	weeks					
W.7.3	Write narratives to develop real or	-	-	I	M					
W.7.3	imagined experiences or events	-		Ι						
W.7.3	imagined experiences or events using effective technique, relevant	-		Ι						
W.7.3	imagined experiences or events	-		I						
W.7.3	imagined experiences or events using effective technique, relevant	-		I						



	establishing a context and point of view and introducing a narrator and/or characters; organize an event sequence that unfolds naturally and logically.					
W.7.3.B	Use narrative techniques, such as dialogue, pacing, and description, to develop experiences, events, and/or characters.	-	-	Ι	М	
W.7.3.C	Use a variety of transition words, phrases, and clauses to convey sequence and signal shifts from one time frame or setting to another.	-	-	Ι	М	
W.7.3.D	Use precise words and phrases, relevant descriptive details, and sensory language to capture the action and convey experiences and events.	-	-	Ι	М	
W.7.3.E	Provide a conclusion that follows from and reflects on the narrated experiences or events.	-	-	Ι	М	